

Solid World GROUP

Company Overview

H1 2023 RESULTS

Agenda

- 1 · Company at a glance
- 2 H1 2023 Financial Highlights
- 3 Strategic drivers and achievements
- 4 · Annex



Today's Speakers



Roberto Rizzo
Founder and CEO

- Founder and Chairman of Solid World S.r.l. (Treviso) from 2003
- Founder of Cad-Cam Studio (Treviso), 1986 – 2003
- Between 1984 and 1985 he developed a CAD software for the European Space Agency (ESA) at the Italspazio Consortium



Elisabetta Cammarata
CFO and IR Manager

- CFO of SolidWorld Spa (Bentivoglio) from 2008
- From 1997 to 2007 Administrative Officer of Microsystem S.r.l.
- Back- office employee at Microsystem S.r.l., 1994 – 1997

1 · Company at a glance

SoldWorld Group is the leading Italian 3D digital system integrator for manufacturing companies, supporting and accelerating their journey to Industry 5.0.





SolidWorld Group's 3 Pillars

CAD-CAM & ADDITIVE MANUFACTURING VAR





PROPRIETARY IP

Software

Connecting CAD-CAM with enterprise and manufacturing systems Integro

Turnkey Platform

Our own platform for delivering turnkey manufacturing projects

Solid Factory

Industry 4.0/5.0

MEDICAL APPLICATIONS

Additive medical models





Biomedical

SOLAR PANEL

Photovoltaic panel construction systems



Solar

20 years of value creation through bolt-on acquisition and synergies

2006

Partnership with Ready Solutions; opening of headquarters in the province of Florence, offices in Verona and Trento.

2012

Acquisition of a majority stake in Design Systems S.r.l., and Platinum Partner of Dassault Systèmes.

2015

Acquisition of 60% of SolidCAM, in order to strengthen the "Software" Chain and the majority of Tecnologia & Design, an additive manufacturing services company

2017

Acquisition of the majority of CAD Managers through the subsidiary Energy Group.

2020

During the Covid-19 pandemic, a strong contribution to the creation of intensive care masks and devices equipped with a filter for doctors, produced in the Bentivoglio and Ponzano plants.

2022

Listing on Euronext Growth Launch of software platform Solidfactory Acquisition of the patent

for «Electrospider» Simplification of the **Group Structure**

2023

January

- Open an office in **Dubai**

February

- Started the production of **«Electrospider»**

July

- Acquisition of a business unit from the company Formula F to enter the global solar market

August

- Acquisition of Valore BF 3D to **strengthen** the position in the Italian 3D design and software segment.

2003 2008 2016 2018 2021 2014

Foundation of Solid World

Merger with the **Adage Solid** Solutions of which Marco Calini was a member

Acquisition of 60% of Energy Group, which in turn owns 30% of Solid Energy S.r.l. and 50% of Solid **Energy Real** Estate S.r.l. (real estate company).

Entry into the capital of Solid Engineering, competitor of Solid World Srl in Southern Italy.

Acquisition of 100% of Technimold by the Stratasys Group, through the subsidiary Energy Group. Opening new sites in Benevento and Turin and in the provinces of Latina and Modena

Creation of SolidInnovation, SolidFactory and BIO3DMODEL (3D printing solutions in the medical field) are established. Entry of the Red Fish Kapital Fund.



Distinctive competitive factors



Technological Leadership

Leading developer and integrator of 3D software and hardware. Proprietary software Integr@



Consolidated and valuable Strong Customer Base partnerships

Authorized reseller of Dassault Systèmes's 3D CAM solutions and training centre authorized by Stratasys



Leading players and

well- established

brands in different

sectors (aerospace,

automotive, home

design, fashion)

Customer support through both the best digital technologies and 3D printing solutions



Unique 3D Offer

Highly qualified management team with strong experience in the sector involved in the shareholders' base



Experienced Management

Developer of innovative materials and quick solutions for the industrial and biomedical sector ensuring processes' efficiencies

Innovation



Developing of innovative materials

> International presence



Industry 4.0/5.0 - CADCAM & Additive VAR

SolidWorld Group is the leading Italian 3D digital system integrator for manufacturers, supporting and accelerating their journey to Industry 5.0.





3D Advanced Design System



3D Printing



3D Manufacturing



3D Printing
Services



3D Academy

> 20

Years of Experiences in 3D Digital World

14

Locations throughout Italy



172

Group's Employees as 30 June 2023

10,000 Clients





Biomedical - Major 3D Bioprinting Innovation

Tissues printed by current 3D bioprinting offerings are limited in their applications by lack of structure


SolidWorld's highly innovative Electrospider machine solves that problem



Electrospider

- Combines electrospinning and extrusion techniques to deliver superior organoids and tissue samples
- Collaboration with Pisa University, leading Italian science athenaeum
- Worldwide patents secured in 2022
- Already in production at Barberino plant

Multiple indications of interest from hospitals and medical research institutions. One €650,000 order already secured for September delivery.



Biomedical – 3D Bioprinting Market Sizing

Market researchers forecast growth to \$ 5.8bn By 2030(*Average of 7 market reports)

The size and scope of the markets where 3D Bioprinting likely to take share or play an active part lends credence to forecasts

\$1.8 bn* 2022

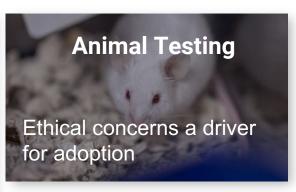
\$5.8bn*

Clinical Trials

~\$50bn*

Electrospider delivers a significant improvement in the quality of organoids for drug testing - likely to drive adoption in this vast market

*Average of 7 mkt research firms











THE FUTURE – Our unique technology represents a major step toward the production of viable human organs for transplants

Industry 4.0/5.0 - SolidWorld Proprietary IP

Integr@

Solid Factory

Your passport to operational excellence

Integra Suite

Developed entirely by SolidWorld Group

Enables seamless integration of:

- CAD (design software)
- PDM (product data mgmt)
- ERP (enterprise system)

By optimizing project data handling, Integr@ reduces time wasting and improves outcomes

SolidFactory Platform

Launched in 2022

Leveraging group capabilities and offerings to deliver turnkey projects

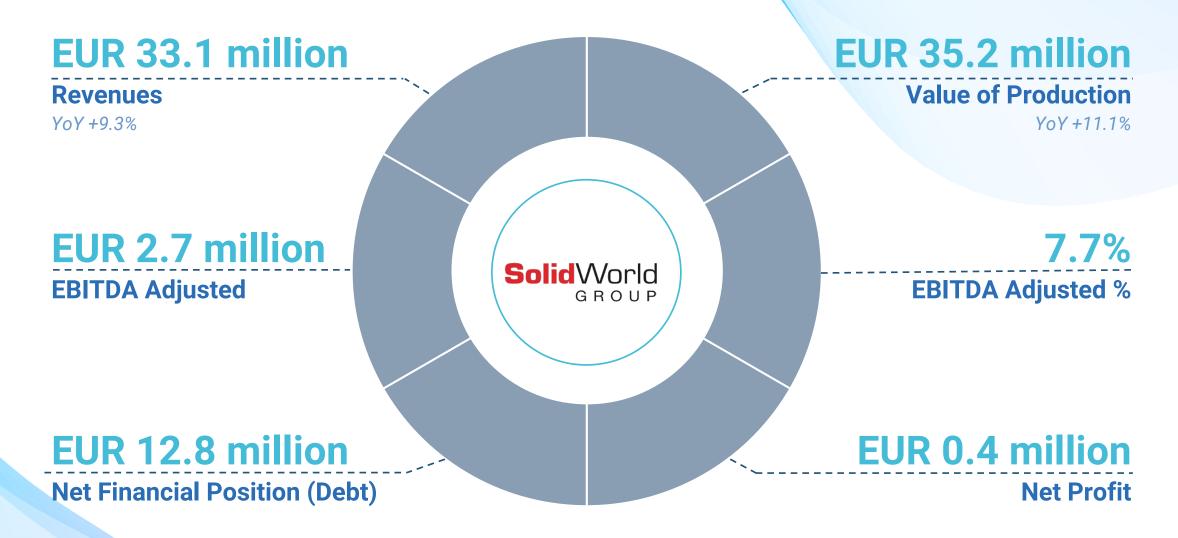
3 broad service groupings:

- Mechanical
- Automation
- Digital



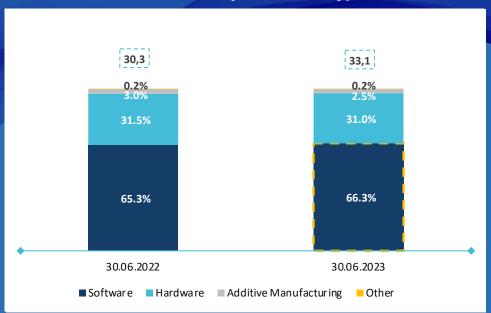
2. H1 2023 Financial Highlights

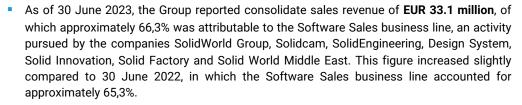
Consolidated Financial Highlights H1 2023



H1 2023 Revenue Breakdown

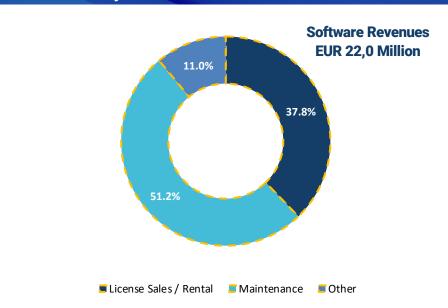
Breakdown by Revenues Type





- The Hardware Business Line, which includes Energy Group which the companies Cad Manager and Technimold were merged into - and BIO3DMODEL, accounted for approx. 31% as at 30.06.2023.
- During the period under consideration, the Additive Manufacturing Services Business Line, represented by the company Tecnologia & Design, accounted for approx. 2,5%.
- The "Other" Business Line includes the companies Solid Energy Real Estate and Costa Alta, which are mainly related to the Group's real estate business and are represented entirely by intercompany revenues.

Breakdown by Revenues of Business Software Line



- As at 30.06.2023, the Group recorded revenue from the Software business line of approx.
 EUR 22,5 million.
- Revenues from Software Sales can be broken down as follows
 - Sales/rental of software licences, amounting to approx. EUR 8,5 million at 30.06.2023 (37,8% of revenues from the Software Business Line)
 - II. Revenues from Maintenance, including Initial Subscription and Renewal Subscription, amounting to approx. EUR 11,5 million in at 30.06.2023 (approx. 51,2% of Revenues from Software Business Line)
 - III. Other Revenues, including revenues from workstations, training and other services, amounting to approx. EUR 2,5 million at 30.06.2023 (approx. 11% of Revenues from Software Line of Business)



Consolidated Profit and Loss

	Profit and Loss	30.06.2023	30.06.2022
	Data in Euro	Actual	Actual
1	Net Revenues	33.135.248	30.310.371
	SF and F products inventories	22.566	33.233
2	Increase in assets	1.374.477	871.443
	Other revenues	705.241	495.733
	Value of Production	35.237.531	31.710.780
	Δ Purchases net of change in raw materials	-20.547.662	-18.716.670
	Services	-4.409.059	-4.063.257
	Use of assets owned by others	-902.852	-723.387
	Employees Cost	-6.183.855	-5.134.845
	Other operating costs	-431.401	-598.056
3	EBITDA	2.762.703	2.474.565
	Extraordinary item (income)	-103.903	-164.914
	Extraordinary item (costs)	51.203	233.169
4	EBITDA Adjusted	2.710.003	2.542.821
	D&A	-1.304.231	-865.003
	Provisions	-270.749	-429.869
	EBIT	1.187.722	1.179.693
	Financial results	-309.483	-267.520
	ЕВТ	878.239	912.173
	Income Taxes	-449.996	-596.214
(5)	Profit (Loss) for the fiscal year	428.243	315.959
	Group's Profit (Loss) for the fiscal year	640.503	387.155
	Third Parties' Profit (Loss) for the fiscal year	-212.260	-71.196

30.06.2023	30.06.2022	
% on VoP	% on VoP	
94,03%	95,58%	
0,06%	0,10%	
3,90%	2,75%	
2,00%	1,56%	
100,00%	100,00%	
-58,31%	-59,02%	
-12,51%	-12,81%	
-2,56%	-2,28%	
-17,55%	-16,19%	
-1,22%	-1,89%	
7,84%	7,80%	
-0,29%	-0,52%	
0,15%	0,74%	
7,69%	8,02%	
-3,70%	-2,73%	
-0,77%	-1,36%	
3,37%	3,72%	
-0,88%	-0,84%	
2,49%	2,88%	
-1,28%	-1,88%	
1,22%	1,00%	
1,82%	1,22%	
-0,60%	-0,22%	

Comments

- 1 Net Revenues increased at 30.06.2023 (YoY +9.3%) to EUR 33.1 million. This growth is mainly attributable to Solid World and Energy Group, which recorded YoY revenue increases of approx. EUR 2.6 million and EUR 3.6 million, respectively. Revenue's increase is only partially influenced by merger operations.
- Increase in assets equal to approx. EUR 1.4 million and mainly referable to the capitalization of personnel costs (90% of total amount). This item is mainly associated with Solid World, Bio3DModel, T&D and Solid Factory, whose business model require substantial investments in R&D.
- (3) EBITDA is growing compared to the previous period, both in terms of absolute value and percentage. The % growth is only minimally impacted by the expected benefits resulting from the integration process carried out by the Group as a result of the recent merger operations, which are currently in the development phase.
- 4 EBITDA Adjusted amounts to EUR 2.7 million, showing an increase compared to the previous period as a direct consequence of EBITDA growth. The slight percentage decrease is mainly attributable to the lower extraordinary costs incurred by the Group during the current semester.
- (5) **Profit for the fiscal year** increased compared to the previous fiscal year (YoY +35.5%) and amounts to approx. EUR 0.4 million.

EBITDA Adjusted Bridge

Δ VoP

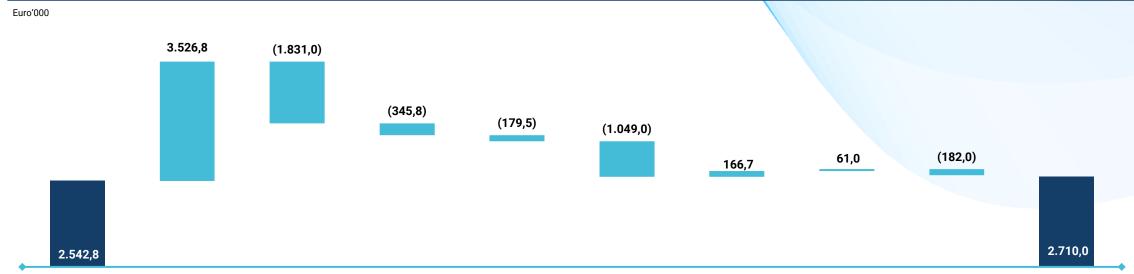
Δ Purchases net of

change in raw

materials

EBITDA

Adjusted 30.06.2022



Δ Employees Cost

1 Adjusted EBITDA 30.06.2023 grew in the period and amounted to EUR 2.7m, despite showing only minimal effects stemming from the integration process carried out by the Group.

Δ Use of assets

owned by others

- 2 Δ Value of Production of approx. EUR 3.5 million, driven by the increase in revenues mainly attributable to the Software business line, amounting to approx. EUR 22,5 million compared to approx. EUR 20,4 million at 30.06.2022.
- Δ Purchases net of change in raw materials: These item mainly include purchase costs related to Software, Hardware and Consumables as a direct consequence of the increase in sales revenues considering the core business of the Group.
- (4) Δ Service Costs: Equal to approx. EUR 0.3 million and mainly driven by partial set up of the cost structure related to Solid Factory and Middle East.

Δ Services

Δ Personnel: Equal to EUR 1.0 million due to i) the hiring of 24 new resources during the year, totalling 194 compared to 170 in the previous year and ii) the increase in R&D costs incurred.

Δ Other operating

costs

Δ Extraordinary item Δ Extraordinary item

(costs)

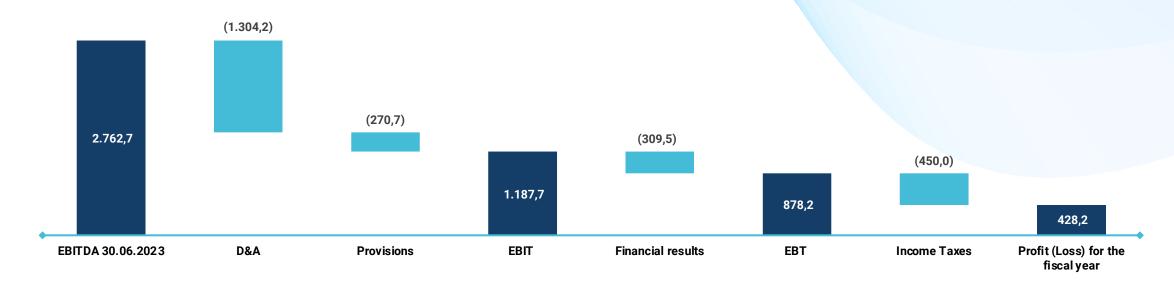
(income)

EBITDA

Adjusted 30.06.2023

Net Profit Bridge

Euro'000



- 1 Depreciation, Amortisation and Write-downs amounting to EUR 1.3 million at 30.06.2023, of which approx. EUR 1.0 million relating to Intangible Assets and approx. EUR 0.2 million relating to Tangible Assets.
- 2 Provisions of approx. EUR 0.3 million, mainly due to provisions for Help Desk service charges.
- Financial Result amounting to ca. EUR 0.3 million and mainly driven by interest under the Amortisation Plans previously stipulated by the Group and the transaction with Riello Investimenti Partners SGR.
- 4 Income Taxes down in percentage terms from the previous year due to the benefits produced by the application of the 110% super deduction regulations (the so-called new 'Patent box').


Consolidated Balance Sheet

Balance Sheet	30.06.2023	31.12.2022
Data in Euro	Actual	Actual
1 Intangible Fixed Assets	12.851.475	11.414.086
Tangible Fixed Assets	9.538.472	9.352.531
2 Financial Fixed Assets	788.525	1.175.076
Total Fixed Assets	23.178.471	21.941.694
Inventories	3.383.277	2.619.249
Account receivables	16.209.178	18.718.061
(Payables to suppliers)	-11.360.515	-12.519.021
Commercial Working Capital (CWC)	8.231.940	8.818.289
3 Other current assets	1.215.852	3.526.083
4 Other current liabilities	-4.779.484	-8.133.889
Tax Receivables and Payables	-1.014.693	-1.114.562
Accruals and Prepayments	-748.280	-161.298
Net Working Capital	2.905.335	2.934.623
Severance indemnities (TFR) fund	-1.399.413	-1.354.449
Other funds	-2.695.623	-2.620.936
Net Invested Capital (NIC)	21.988.770	20.900.932
Current part of non-current financial debt	3.180.285	2.759.079
Current financial debt	5.055.856	5.461.163
Non-current financial debt	7.448.561	7.910.503
Total bank and financial debt	15.684.703	16.130.745
Other current financial assets	-186.072	-589.504
Cash and Cash equivalents	-2.712.239	-3.290.041
5 Net Debt	12.786.391	12.251.201
Capital	1.165.700	1.165.700
Reserves	7.104.548	7.174.795
Profit (Loss) for the fiscal year	640.503	104.396
Shareholders' Equity	8.910.751	8.444.891
Third Parties Shareholders' Equity	503.887	194.622
Third Parties' Profit (Loss) for the fiscal year	-212.260	10.218
NFP and Shareholders' Equity	21.988.770	20.900.932

- Intangible fixed assets, amounting to EUR 12.8 million at 30.06.2023, increased compared to 2022, mainly due to i) the capitalisation of personnel costs and ii) the goodwill generated by the corporate restructuring in SolidFactory.
- 2 Financial Fixed Assets, equal to EUR 0.8 million at 30.06.2023. The decline is mainly attributable to the stake previously held by Solid World in ABM Works, which is no longer present due to the corporate restructuring curried out in Solid Factory, resulting in the recognition of the corresponding goodwill among Intangible Fixed Asset.
- Other Current Assets amounting to EUR 1.2 million at 30.06.2023, decreasing compared to 2022 due to the reduction of anticipated costs for Software Support Contracts.
- 4 Other Current Liabilities amounting to EUR 4.8 million at 30.06.2023, decreasing compared to 2022 due to the reduction of prepaid revenues for Software Support Contracts.
- (5) **Net Debt** of ca. **EUR 12.8 million** at 30.06.2023, Slightly increased compared to the previous fiscal year, primarily due to the reduction of other current financial assets.



Net Debt Analysis



- 1 **A Current part of non-current financial debt** increasing compared to 2022 due to new debt generated by the corporate restructuring in SolidFactory.
- 2 Δ Current financial debt equal to approx. EUR -0,4 million and mainly composed by current bank debts.
- 3 Δ Non-Current financial debt equal to approx. EUR -0,5 million and mainly attributable to the new financing previously mentioned.
- 4 Δ Other current financial assets equal to EUR 0,4 million and mainly attributable to the reduction of other current financial assets.

Consolidated Cash Flow

Cash Flow	30.06.2023	30.06.2022	
(Dati in unità di Euro)			
EBITDA	2.710.003	2.542.821	
Δ Inventories	-764.027	-465.314	
Δ Account receivables	2.508.883	4.616.467	
Δ (Payables to suppliers)	-1.158.507	-2.875.623	
Δ Commercial Working Capital	586.349	1.275.530	
Δ Other current assets	2.310.232	1.570.078	
Δ Other current liabilities	-3.354.404	-2.549.605	
Δ Tax Receivables and Payables	-99.869	-144.990	
Δ Accruals and Prepayments	586.981	180.089	
Δ Net Working Capital	29.289	331.102	
Δ Several Funds	315.714	-226.756	
Δ TFR Fund	74.687	-117.010	
Operating Cash Flow	3.129.692	2.530.157	
Capex	-2.927.561	-9.727.869	
Δ Financial Fixed Assets	386.551	7.335.047	
Income Taxes	-449.996	-596.214	
Free Cash Flow	138.686	-458.879	
Financial results	-309.483	-267.520	
Δ Current part of non-current financial debt	421.206	129.290	
Δ Current financial debt	-405.307	-5.002.595	
Δ Non-current financial debt	-461.942	3.906.081	
Δ Equity	39.037	1.934.341	
Net Cash Flow	-577.802	240.718	
Net Cash	2.712.239	3.229.343	



Outlook

All the sectors covered by the group show high growth potential and excellent profitability as well as the possibility of expansion into foreign markets.

The integration process between the group companies, aimed at streamlining processes and simplifying the organization, is currently being implemented and involves both the parent company and its subsidiaries.

In view of the above, the company will continue to invest in order to be a point of reference in the development of software, hardware and support and training services in the sectors in which it operates.

Solid World GROUP

3. Strategic drivers and achievements

Strategic drivers in Industry 4.0/5.0



CONSOLIDATION OF THE COMPETITIVE POSITION

- Technological transition from On Premise to In Cloud
- Enhancement of sales of own products Integr@ Software
- Started collaborations in the aerospace industry
- Launch the distribution of 3D printers for decorations on fabrics and textiles



STREGHTENING OF THE POSITION IN 3D DESIGN AND SOFTWARE MARKET

- Launch of SolidFactory Platform providing tailor-made consulting to support companies in defining and rolling out strategies to automate production processes
- Acquisition of **Valore BF 3D (100%)**, newly established company which sells the SolidWorks 3D CAD software, developed by Dassault Systèmes SE, of which SolidWorld is also an authorized reseller in Italy.





Solid World & Ualore B

Strategic achievements in the Biomedical Sector



INCREASE THE GROUP'S PRESENCE IN THE BIOMEDICAL SECTOR

- Acquisition of the international patent for Electrospider
- Started production of Electrospiders at Barberino plant, with an initial capacity of 12 printers worth €500,000 each
- Secured first firm order from a major research institution, worth >€600k



Bioprinter market expected to grow at CAGR of 12.5%* from 2023 to 2030.

Rationalization of the Group to exploit synergies



PROCESS OF SIMPLIFICATION OF THE GROUP STRUCTURE

- Leverage operating, commercial, administrative and corporate synergies by restructuring and optimising the decisionmaking levels and personnel and overhead cost management
- Incorporation of the subsidiarySolidEngineering
- Incorporation of Technimold and CadManager Into Energy Group



Increase international presence of the businesses




OPENING OF SOLIDWORLD MIDDLE EAST IN DUBAI

❖ Targets the Middle East market to support local businesses in the technological process of product development offering integrated solutions especially in the biomedical sector.





Additional strategic pillar of development





ENTER IN THE RENEWABLE ENERGY SECTOR

- Completion, through the subsidiary SolidFactory of the acquisition of a technology business unit from Formula E S.r.I (100%), active in automation for equipment dedicated to the renewable energy sector
- The Group will now be able to supply its customers with industrial machines for the **construction of photovoltaic panels**
- The goal of the transaction is **to establish a single competitive entity in the global solar market,** which is expected to register CAGR of 15.7% from 2022
 to 2030*.

4. Annex

SolidWorld Group Shareholding

S3D EURONEXT GROWTH

14,036,371Shares outstanding

7,049,918
Warrants outstanding

17,561,330 Fully diluted shares

Shareholder	No.of ordinary shares	N.of shares	% on Share Capital	% on listed shares
Roberto Rizzo	2,077,670	4,282,840	30.51%	19.57%
through PRIME S.r.l*	2,043,920	4,249,090	30.27%	19.25%
as natural person***	33,750	33,750	0.24%	0.32%
Marco Calini	1,128,420	2,343,090	16.69%	10.63%
through AL. CA S.r. l**	972,750	2,022,750	14.41%	9.16%
as natural person***	155,670	320,340	2.28%	1.47%
Lucio Ferranti ***	417,500	417,500	2.97%	3.93%
Other Shareholders subject to Lock-Up***	1,078,820	1,078,820	7.69%	10.16%
RedFish LongTerm Capital S.p.A.	1,236,348	1,236,348	8.81%	11.65%
RedFish Listing Partners Spa (già RedFish 4 Listing S.r.l.)	385,875	385,875	2.75%	3.63%
Market	4,291,898	4,291,898	30.58%	40.43%
TOTAL	10,616,531	14,036,371	100.00%	100.00%

2 warrants = 1 share

Period of Exercise: July 2023 @ €2.20 ps (4,218,934 warrants converted)

September 2023 @ 2.42 ps (539,808 warrants converted)

July 2024 @ €2.42 ps

July 2025 @ €2.662 ps

From October 2023
Allocation of free shares to all shareholders



^{*}Company attributable to Roberto Rizzo, Chairman of the Board of Directors

^{**}Company attributable to Marco Calini, Deputy Chairman of the Board of Directors

^{***}Until 06 July 2024

Industry 4.0/5.0 - Clients and collaborations


Extensive customer base with more than 8.000 clients and consolidated relationships with the top Italian Universities.

Client diversification is extremely high (low concentration with top 10 clients reaching less than 10% of revenues).

Client brembo *E LEONARDO* NATUZZI ARISTON Safilo ZUCCHETTI. Artemide BVLGARI


Collaboration with Top Universities UNIVERSITÀ **DEGLI STUDI** DI MILANO UNIVERSITÀ DI PISA UNIVERSITÀ DI TRENTO **DEGLI STUDI FIRENZE** UNIVERSITÀ UNIVERSITÀ DI PARMA DEGLI STUDI DI TRIESTE UNIVERSITÀ di **VERONA** UNIVERSITÀ _-Università ta' Malta ALMA MATER STUDIORUM


3D Design













3D Scanner














3D Printing














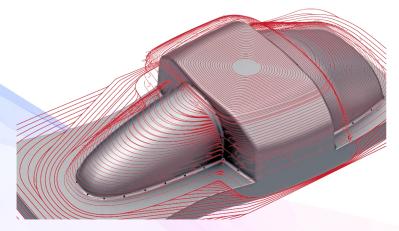


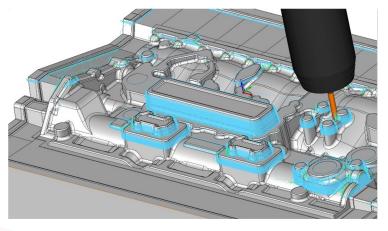
3D Manufacturing














Digital Factory












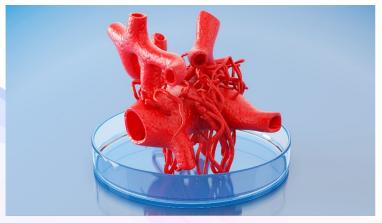


Biomedical Applications













Disclaimer

The information contained in this presentation, which has been prepared by SolidWorld GROUP S.p.A. (the "Company") and its consolidated subsidiaries (together, the "Group") and it is under the responsibility of the Company, does not constitute or form part of any offer to sell or issue or invitation to purchase or subscribe for, or any solicitation of any offer to purchase or subscribe for, any securities of the Company, nor shall it or any part of it nor the fact of its

distribution form the basis of, or be relied on in connection with, any contract or investment decision. The information and opinions contained in this document are provided as at the date of the presentation and are subject to change.

The Group expressly disclaims any duty, undertaking or obligation to update publicly or release any revisions to any of the information, opinions or forward-looking statements contained in this document to reflect any events or circum-

stances occurring after the date of the presentation of this document. No representation or warranty is made as to the achievement or reasonableness of, and no reliance should be placed on, such forward-looking statements. Any reference to past performance or trends or activities of the Company shall not be taken as a representation or indication that such performance, trend or activity will continue in the future.

This document may not be repro-

duced or distributed, in whole or in part, by any person other than the Company; by viewing and/or accepting a copy of this document, you agree to be bound by the foregoing limitations. Additional information on the factors that could have an impact on the Group financial results is contained in the documents filed by the Group and available on the Group's website at www.solidworld.it.



SolidVVorld GROUP

The 3D Digital World

Thank you!